#### **International Journal of Integrated Medical Research**

Volume 9 Issue 03 July-August-September 2022 https://doi.org/10.57181/ijoimr/vol9i03/47

ISSN (Online): 2393-9869, ISSN (Print): 2350-0360

# RESEARCH ARTICLE

# HBA1C RANGE DETERMINATION FOR DIABETES TREATMENT IN GOOGLE CLOUD COMPUTE ENGINE AND SERPAPI

Ramamurthy Valavandan<sup>\*1</sup>, Hanumantha R<sup>2</sup>, Kumaraswamy Reddy<sup>3</sup>, Prasanth Parayatham<sup>4</sup>, Vikram Sharma<sup>5</sup>, Surasa Mukherjee<sup>6</sup>, Vijay Yadav<sup>7</sup>, Pragathi S<sup>8</sup>, Vijay R<sup>9</sup>, Nitin Ambekar<sup>10</sup>, Dinesh Sai Teja Neeli<sup>11</sup>, Santosh Baran<sup>12</sup>, Vijender Singh<sup>13</sup>, Praveen B<sup>14</sup>, Musheer Ahmed N<sup>15</sup>

Kyndryl Solutions Private Limited, GCP Guild Project, 6th Floor, D-1, Manyata Tech Park, Bangalore 560024, Karnataka, India

**Corresponding Author:** Ramamurthy Valavandan, Kyndryl Solutions Private Limited, GCP Guild Project, 6th Floor, D-1, Manyata Tech Park, Bangalore 560024, and Karnataka, India **Email:** ramamuurthy.valavandan@kydryl.com

#### ABSTRACT

In this paper, we have taken a use case in the healthcare domain for the determination of factors for an accurate range of HbA1c in diabetics' treatment. Google Search Engine Application Program Interface (API), SerpAPI@ is evaluated for the execution of Compute engine in Google cloud. As a service in Infrastructure as a Service (IaaS), the Compute Engine gives the accurate value in HbA1c in the work orchestration in Airflow (astronomer) of Apache and Cloud Composer. We have also developed the application layer for every work stream in python and application output is stored in Google Cloud Storage. The accuracy of diabetic range determination is calculated in python as a measure for the healthcare practitioner to provide the right line of treatment for diabetic patients. A python program is developed to connect to the Google Search with a wrapper of SerpAPI in the Google Cloud Scheduler and create the JSON file schema for parameterization of Search Engine API. The results are shared with customers in the healthcare domain. We have also addressed the challenges of diabetic treatment during long-term Covid-19.

**KEYWORDS:** Google Cloud, diabetics, HbA1c, Covid-19, Application Modernization, Infrastructure as a Service, Compute Engine, Google Search Engine, Python, Cloud Storage. Cloud composer.

## 1. INTRODUCTION

Diabetes is a global endemic with rapidly increasing prevalence in both developing and developed countries. The American Diabetes Association has recommended glycated hemoglobin (HbA1c) as a possible substitute for fasting blood glucose for the diagnosis of diabetes. HbA1c is an important indicator of long-term glycemic control with the ability to reflect the cumulative glycemic history of the preceding two to three months.

HbA1c not only provides a reliable measure of chronic hyperglycemia but also correlates well with the risk of long-term diabetes complications.

Elevated HbA1c has also been regarded as an independent risk factor for coronary heart disease and stroke in subjects with or without diabetes.

The valuable information provided by a single HbA1c test has rendered it a reliable biomarker for the diagnosis and prognosis of diabetes.

HbA1c is sugar bound to hemoglobin in red blood cells. It can help diagnose diabetes. HbA1c is an indicator of glucose levels in long term.

HbA1C is a lab report of blood that is used in the diagnosis of diabetes procedure and line of treatment. In a simple the lower the HbA1c within the normal range is the better for the diabetics.

As the HbA1c number raises, the higher the risk of diabetes and related health issues. Determination of HbA1c is very essential for medical terms <sup>[1]</sup> and getting the accuracy in HbA1c is challenging considering the factors of test report sampling, long-term, and nonavailability of applications for factoring HbA1c.

Given the gravity of health contribution, we have created the lab environment in Google Cloud with application deployment of SerpAPI for Google Search Engine connect, parsing of JSON, and finally arriving at the accurate range of HbA1c.

For workload for the computation, we've used the Google Cloud Engine service for the determination of the long-

term parameter of HbA1c in search Application Program Interface (SerpAPI) and Compute Engine for calculations. We also followed the healthcare standards of the World Health Organization on diabetics' treatments as an objective.

As per the recommendation of WHO, HbA1c can be used as a diagnostic test for diabetes providing that stringent quality assurance tests are in place and assays are standardized to criteria aligned to the international reference values, and there are no conditions present which preclude its accurate measurement.

An HbA1c of 6.5% is recommended as the cut point for diagnosing diabetes. A value of less than 6.5% does not exclude diabetes diagnosed using glucose tests.

Quality of evidence assessed by GRADE: moderate

Strength of recommendation based on GRADE criteria: conditional

#### 2. DIABETES - A SILENT KILLER

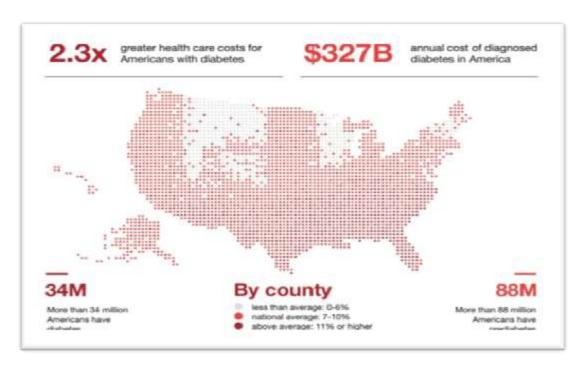
According to the release by the American Diabetes Association (ADA), More than 37 million children and adults have diabetes in the United States. The cost of diabetes

The national cost of diabetes in the U.S. in 2017 was more than \$327 billion, up from \$245 billion in 2012.

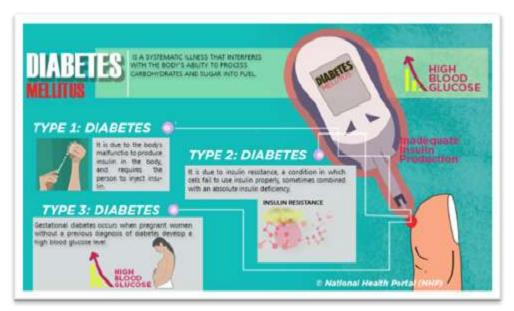
SELECT AVG(Glucose) as Average\_Glucose,

FROM `tracing-matrix.diabetics.HbA1c`

**LIMIT 1000** 



Reference in Diabetes Mellitus | National Health Portal of India (nhp.gov.in)



#### 3. What Is Hba1c?

Glycated hemoglobin (HbA1c) is an important indicator of long-term glucose levels and has been recommended for use in the diagnosis of diabetes mellitus (DM) by the American Diabetes Association (ADA) and the World Health Organization (WHO) [2]. HbA1c is created when glucose binds to hemoglobin, which is found in red blood cells [3]. Glycated hemoglobin (HbA1c) was initially identified as "unusual" hemoglobin in patients with diabetes over 40 years ago.

The lifespan of a red blood cell varies from person to person but averages out to approximately 117 days in men and 106 days in women. Therefore, the HbA1c is an index of average blood sugar levels over the preceding 2 to 3 months. Of this 2-3 month period, the immediately preceding 30 days contribute 50% to HbA1c [4].

## 4. Challenges in Hba1c

Glycated hemoglobin (HbA1c) is an important indicator of glycemic control in diabetes mellitus, based on which important diagnostic and therapeutic decisions are routinely made. However, there are several situations in which the level of HbA1c may not faithfully reflect the glycemic control in a given patient. Important among these is the use of certain non-diabetic medications, which can affect the HbA1c levels in different ways.

Normal adult hemoglobin consists predominantly of HbA1, of which HbA1c comprises approximately 5% [4].

However, HbA1c does not always correlate with blood glucose levels. It is possible to have high blood glucose but low HbA1c due to the presence of hemoglobin

variants, inflammation, or other factors that increase red blood cell turnover.

After that discovery, numerous small studies were conducted correlating it to glucose measurements resulting in the idea that HbA1c could be used as an objective measure of glycaemic control.

The A1C-Derived Average Glucose (ADAG) study included 643 participants representing a range of A1C levels. It established a validated relationship between A1C and average glucose across a range of diabetes types and patient populations (13). HbA1c was introduced into clinical use in the 1980s and subsequently has become a cornerstone of clinical practice [7].

HbA1c reflects average plasma glucose over the previous eight to 12 weeks. It can be performed at any time of the day and does not require any special preparation such as fasting. These properties have made it the preferred test for assessing glycaemic control in people with diabetes. More recently, there has been substantial interest in using it as a diagnostic test for diabetes and as a screening test for persons at high risk of diabetes

Owing in large part to the inconvenience of measuring fasting plasma glucose levels or performing an OGTT, and day-to-day variability in glucose, an alternative to glucose measurements for the diagnosis of diabetes has long been sought. HbA1c has now been recommended by an International Committee and by the ADA as a means to diagnose diabetes. Although it gives equal or almost equal sensitivity and specificity to a fasting or post-load glucose measurement as a predictor of prevalent retinopathy, it is not available in many parts of the more recently in the DETECT-2 analysis Overall, the performance of HbA1c has been similar to that of fasting or 2-h plasma glucose.

For all three measures of glycaemia, the value above which the prevalence of retinopathy begins to rise rapidly has differed to some extent between studies. Although HbA1c gives equal or almost equal sensitivity and specificity to glucose measurement as a predictor of prevalent retinopathy, it is not available in many parts of the world, and in general, it is not known which is better for predicting microvascular complications. World. Also, many people identified as having diabetes based on HbA1c will not have diabetes by direct glucose measurement and vice versa.

The relationship between HbA1c and prevalent retinopathy is similar to that of plasma glucose, whether glucose and HbA1c are plotted in deciles in vigintiles or as continuous variables. This relationship was originally reported in the Pima Indians and has also been observed in several other populations including Egyptians, the NHANES study in the USA in Japanese

## 5. How High Blood Sugar Creates HbA1c

Red blood cells (RBCs) are exposed to glucose in the blood. The higher the blood glucose level gets the more HbA1c forms throughout the lifespan of a red blood cell [3].

The lifespan of a red blood cell varies from person to person but averages out to approximately 117 days in men and 106 days in women. Therefore, the HbA1c is an index of average blood sugar levels over the preceding 2 to 3 months. Of this 2 to 3-month period, the immediately preceding 30 days contribute 50% to HbA1c [3].

Normal adult hemoglobin consists predominantly of HbA1, of which HbA1c comprises approximately 5% [4].

However, HbA1c does not always correlate with blood glucose levels. It is possible to have high blood glucose but low HbA1c due to the presence of hemoglobin variants, inflammation, or other factors that increase red blood cell turnover. Glycated hemoglobin (HbA1c) was first described by Rahbar *et al.* in 1969.[1] Subsequent studies showed that the level of HbA1c correlated well with glycemic control over a period of 2 to 3 months, leading to the gradual incorporation of the test into clinical practice in the 1980s.[2]

With the publication of the Diabetes Control and Complications Trial[3] and the United Kingdom Prospective Diabetes Study,[4] both of which correlated the HbA1c levels to the development of diabetes complications, HbA1c estimation has become established as a cornerstone of diabetes management.

Hemoglobin (Hb) is a tetramer formed of two alpha and two beta-globin chains. On exposure to high levels of blood glucose, hemoglobin gets non-enzymatically glycated at different sites in the molecule. HbA1c is formed when glucose gets added to the N-terminal valine residue of the beta chain of Hb.[5]

The levels of HbA1c in the blood reflect the glucose levels to which the erythrocyte has been exposed during its lifespan (approximately 117 days in men and 106 days in women). Therefore, the HbA1c is an index of the level of glycemic control over the preceding 2 to 3 months. Of this period, the immediately preceding 30 days contribute 50% to HbA1c.[5]

A number of methods are in use for measuring HbA1c. The most widely used assay utilizes high-performance liquid chromatography (HPLC). Other methods include boronate affinity assay and immunoassays. Efforts are underway to standardize the assay worldwide.[6].

The main use of HbA1c is in the monitoring of patients with diabetes. HbA1c targets of less than 6.5 to 7% have been proposed by various organizations to define good control of diabetes.[7,8] The efficacy of anti-diabetic medications is also assessed based on their HbA1c lowering capacity. Many algorithms for the management of diabetes utilize HbA1c as the basis for major therapeutic decisions. Recently, HbA1c has also been recommended as a tool for the diagnosis of diabetes.[9]

#### 6. HbA1c Assay Interferences

HbA1c methods: Effects of Hemoglobin Variants (HbC, HbS, HbE, and HbD traits) and Elevated Fetal Hemoglobin (HbF)

HbA1c, also called A1C, is a measure of the amount of glucose attached to the hemoglobin (Hb) in red blood cells. The higher the glucose levels over the previous 2-3 months, the higher the A1C. The A1C test is used to monitor the glucose levels of patients who have been diagnosed with diabetes. In people who have hemoglobin variants such as HbS (sickle cell trait), some A1C tests give falsely high or low readings that can lead to the overtreatment or under-treatment of diabetes.

Laboratories use many different methods for measuring A1C, but some of these methods can give inaccurate results when the patient has a hemoglobin variant such as sickle cell trait or if there is an elevated level of fetal hemoglobin (HbF). Doctors or patients interested in getting information about the accuracy of a particular A1C method for patients with hemoglobin variants should first find out which method your laboratory is using.

The following table lists the 20 methods most often used to measure A1C and whether the method is affected by HbC, HbS, HbE or HbD trait or by elevated HbF. Methods are listed in alphabetical order by manufacturer. The criteria used to determine whether or not a method shows interference that is clinically significant (indicated

by "Yes") is >±6% at 6 and/or 9% A1C. If your diabetes patient has a hemoglobin variant, your lab should use a

method that does not show interference from that variant in order to produce an accurate A1C result.

Method	Interference from HbC	Interference from HbS	Interference from HbE	Interference from HbD	Interference from elevated HbF
Abbott Architect c Enzymatic	No	No	No	No	-
Alere Afinion	No	No	No	No	\$
Arkray ADAMS A1c HA-8180V (Menarini)	No	No	HbA1c not quantified (no for ver. EU 1.41	HbA1c not quantified (no for ver. EU 1.41	No <30%
Beckman HbA1c Advanced B00389 Manual Application on DxC 700 AU AU system	No	No	No	No	\$
Beckman HbA1c Advanced B93009 Online Application on DxC 700 AU	No	No	No	No	\$
Beckman Synchron System Unicel DxC	No	No	No	No	\$
Bio-Rad D-100 (A1c program)	No	No	No	No	-
Bio-Rad Variant II Turbo 2.0	No	No	No	No	No <25% HbF
Ortho-Clinical Vitros	No	No	No	No	\$
Roche Cobas c513	No	No	No	No	\$
Sebia Capillarys 2 Flex Piercing	No	No	No	No	No <15% HbF
Siemens DCA Vantage	No	Yes†/ No*	Yes†/ No*	No	No <10% HbF
Siemens Atellica	No	No	No	No	\$
Siemens Dimension	No	No	No	No	\$
Tosoh G8 ver. 5.24, 5.28	No	No	No	No	No <u>&lt;</u> 30% HbF
Trinity HPLC	No	No	No	No	No <15% HbF

## 7. Unit Conversion

HbA1c is usually measured in percent or mmol/mol (milimols per mol).

Measuring HbA1c percentages are considered to be the "old way" and most labs nowadays report its values as mmol/mol

If you need to convert between the two, the Australian Diabetes Society recommends the following formula [11]:

Old (%) = 0.0915 New (mmol/mol) + 2.15%

New (mmol/mol) = 10.93 Old (%) - 23.5 mmol/mol

As an example, using this formula, 5% HbA1c equals 31 mmol/mol (54.7-23.5).

# 8. Google Cloud Compute

# 2.1. Compute Engine for SerpAPI

Google Cloud Engine for connecting the SerpAPI

# 2.2. SerpAPI Project

The project scope is to connect to the Google Cloud Search Engine with sponsored project of SerAPI LLC with acknowledgement of 40,000 credits and 10,000 throughputs in Google Cloud as application modernization.

Dataset used: Google Cloud uses the diabetics dataset of Indian population.

Google cloud services used in the projects are Google Compute Engine, Google Storage, and Data Analytics service. 'Big Query'

Application development: Python and dataset is accessible on-demand in Google cloud.

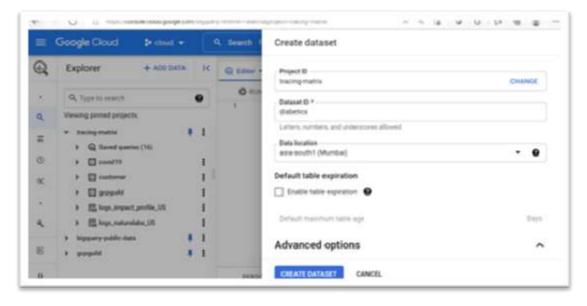
# 2.2.1. Google cloud - Big Query

45

Google cloud Data Analytics Service, Big Query is considered for processing the vaccination dataset of WHO. The process is created for patch jobs on getting the daily records uploaded to the WHO Portal.

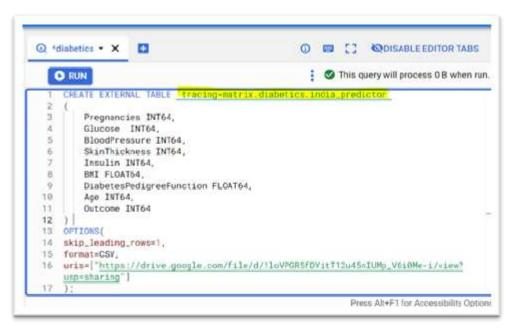
# 2.2.2. Big Query External Table

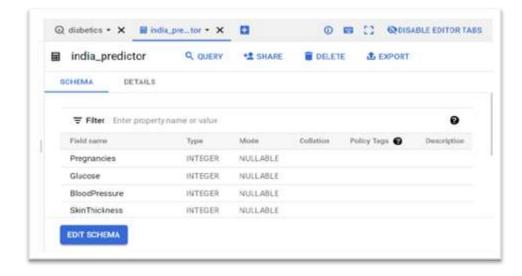
The Big Query SQL is created for an external table dataset in the 'tracking-matrix'. The syntax for an external table for the project.

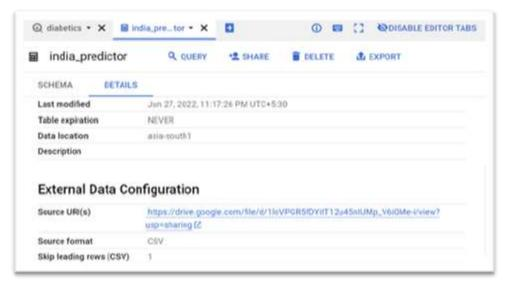




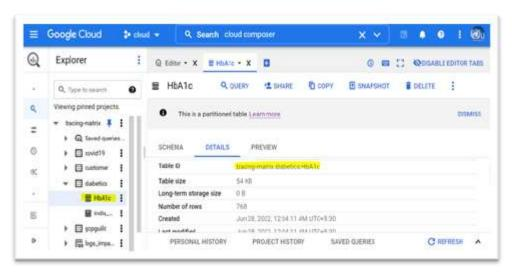
```
CREATE EXTERNAL TABLE `tracing-matrix.diabetics.india_predictor`
 Pregnancies INT64,
 Glucose
           INT64,
 BloodPressure INT64,
 SkinThickness INT64,
 Insulin
           INT64,
 BMI FLOAT64,
 DiabetesPedigreeFunction FLOAT64,
 Age INT64,
 Outcome INT64
OPTIONS(
skip_leading_rows=1,
format="CSV",
199329"]
);
```







Tracing-matrix.diabetics.india\_predictor is created.



## 2.2.3

#### GCLOUD CLI (Gcloud Commands)

The gcloud command line is your gateway to manage and interact with the cloud and offers a variety of options to automatically parse and format the results. Here, we have used in this use case demonstrates gcloud commands together with python to extract the data and create the external table with the utility to auto-generate the formats for Google Cloud-Native Services.

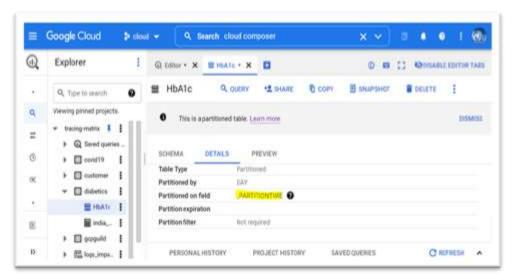
gcloud auth activate-service-account

--key-file "nature-labs-key.json"

## 9. Google GDK CLI

# 9.1. gcloud utilities in the project

In order to set the tracing-matrix as a project, in CLI the following command is performed.



gcloud config set project tracing-matrix

Then, to view the config settings in the GCP

gcloud config list

[accessibility]

screen reader = False

[compute]

region = us-central1

[core]

account = <u>nature-labs@tracing-</u> matrix.iam.gserviceaccount.com

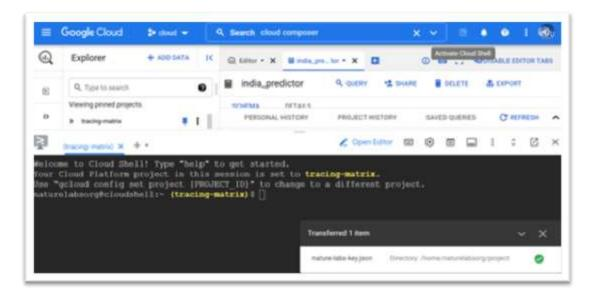
10. about Dataset

#### 10.1 Context

This dataset is originally from the National Institute of Diabetes and Digestive and Kidney Diseases. The objective of the dataset is to diagnostically predict whether or not a patient has diabetes, based on certain diagnostic measurements included in the dataset. Several constraints were placed on the selection of these instances from a larger database. In particular, all patients here are females at least 21 years old of Pima Indian heritage.

#### 10.2 Content

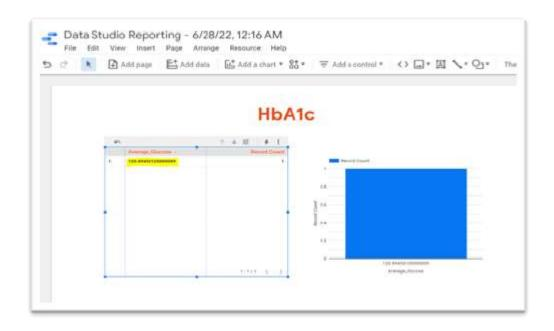
The datasets consists of several medical predictor variables and one target variable, Outcome. Predictor variables includes the number of pregnancies the patient has had, their BMI, insulin level, age, and so on.



SELECT AVG(Glucose) as Average\_Glucose,

FROM `tracing-matrix.diabetics.HbA1c`

LIMIT 1000





Cumulative_data	Average_Glucose	Average_BP	Average_Insulin	Average_BMI
768	120.8945313	69.10546875	79.79947917	31.99257813



- **1.** Use of Glycated Haemoglobin (HbA1c) in the Diagnosis of Diabetes Mellitus: Abbreviated Report of a WHO Consultation. https://www.ncbi.nlm.nih.gov/books/NBK304271/
- 2. Seok Hui Kang, Da Jung Jung, Eun Woo Choi, Kyu Hyang Cho, Jong Won Park, and Jun Young Do, HbA1c Levels Are Associated with Chronic Kidney Disease in a Non-Diabetic Adult Population: A Nationwide Survey (KNHANES 2011–2013) Published online 2015 Dec 30. doi: 10.1371/journal.pone.0145827
- 3. Sigrid Schwab, Astrid Zierer, Margit Heier, Beate Fischer, Cornelia Huth, Jens Baumert, Christa Meisinger, Annette Peters, and Barbara Thorand, Intake of Vitamin and Mineral Supplements and Longitudinal Association with HbA1c Levels in the

- General Non-Diabetic Population—Results from the MONICA/KORA S3/F3 Study. Published online 2015 Oct 16. doi: 10.1371/journal.pone.0139244
- **4.** S Rahbar, O Blumenfeld, H M Ranney, Studies of an unusual hemoglobin in patients with diabetes mellitus, , 1969 Aug 22;36(5):838-43. doi: 10.1016/0006-291x(69)90685-8.
- Unnikrishnan R, Anjana RM, Mohan V. Drugs affecting HbA1c levels. Indian J Endocrinol Metab. 2012 Jul;16(4):528-31. doi: 10.4103/2230-8210.98004. PMID: 22837911; PMCID: PMC3401751.
- **6.** Sherwani SI, Khan HA, Ekhzaimy A, Masood A, Sakharkar MK. Significance of HbA1c Test in Diagnosis and Prognosis of Diabetic Patients.

Biomark Insights. 2016 Jul 3;11:95-104. doi: 10.4137/BMI.S38440. PMID: 27398023; PMCID: PMC4933534.

- 7. Massi-Benedetti M. Changing targets in the treatment of type 2 diabetes. Curr Med Res Opin. 2006;22 Suppl 2:S5-13. doi: 10.1185/030079906X112714. PMID: 16914071.
- **8.** Little RR, Rohlfing CR, Hanson S, Connolly S, Higgins T, Weykamp C, D'Costa M, Luzzi V, Owen WE, Roberts WL. Effects of hemoglobin E and D traits on glycated hemoglobin (HbA1c) Measurements by twenty-three methods. Clin Chem 2008:54:1277-82.
- Little RR, Rohlfing CL, Hanson SE, Schmidt RL, Lin C-N, Madsen RW, and Roberts WL. The Effect of Increased Fetal Hemoglobin on 7 Common Hb A1c Assay Methods. Clin Chem 2012 58: 945-6.
- 10. Rohlfing C, Connolly S, England J, Hanson S, Moellering C, Bachelder J, Little R. The effect of elevated fetal hemoglobin on HbA1c results: five common HbA1c methods compared to the IFCC reference method. Amer J Clin Path 2008;129:811-4.
- **11.** Microsoft Word Omrekentabel.doc (diabetessociety.com.au)

#### **ACKNOWLEDGEMENTS**

Smith, J.W., Everhart, J.E., Dickson, W.C., Knowler, W.C., & Johannes, R.S. (1988). Using the ADAP learning

algorithm to forecast the onset of diabetes mellitus. *In Proceedings of the Symposium on Computer Applications and Medical Care* (pp. 261--265). IEEE Computer Society Press.

## SerpAPI Sponsorship

Google Engine @ Google Cloud Nature Labs is sponsored by SerpApi. SerApi has provisioned with the API Key for scrapes Google and other search engines.

On behalf of Google Cloud Nature Labs, researchers, we express our gratitude to SerpAPI LLC, for provisioning their sponsorship SerpAPI's sponsorship has helped us make our research and social work contribution to speaking out greater audience.

With the advent of SerpAPI, Nature Labs has addressed our research work on Temples in India with the experience of a blazingly fast, super easy to use, and datarich API in Google Cloud Platform Search Engine on Big Query for Research in Google Cloud Engine. With SerpAPI, Nature Labs will be helping the student community on projects .

# About SerpApi

SERP API is a real-time API to access Google search results. It solves the issues of having to rent proxies, solving captchas, and JSON parsing.

12. diabetics/googlengine.py at main gcpguild/diabetics (github.com)
<a href="https://github.com/gcpguild/diabetics/blob/main/googlengine.py">https://github.com/gcpguild/diabetics/blob/main/googlengine.py</a>